種別月別取扱高の推移

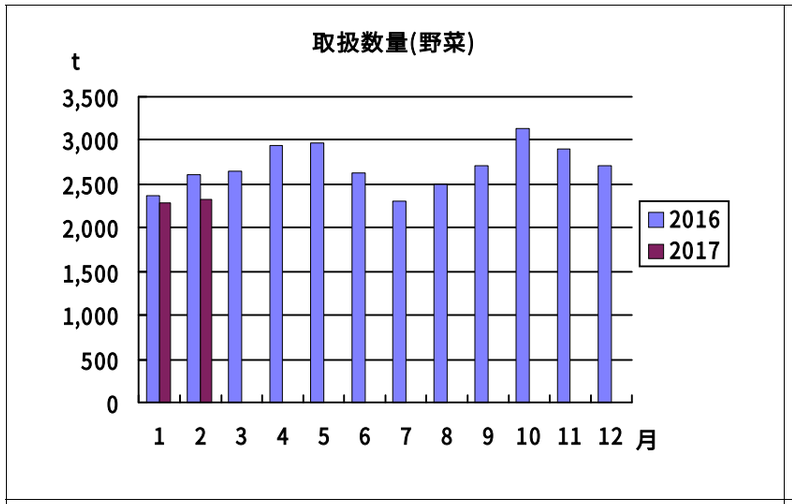
取扱数量(野菜)
t
3,500
3,000
2,500
2,000
1,500
1,000
500
0
1 2 3 4 5 6 7 8 9 10 11 12 月
2016
2017

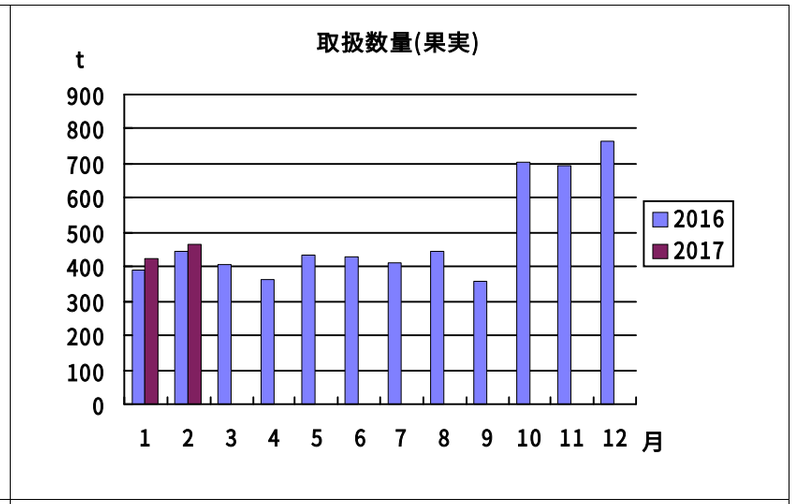
取扱数量(果実)
t
900
800
700
600
500
400
300
200
100
0
1 2 3 4 5 6 7 8 9 10 11 12 月
2016
2017

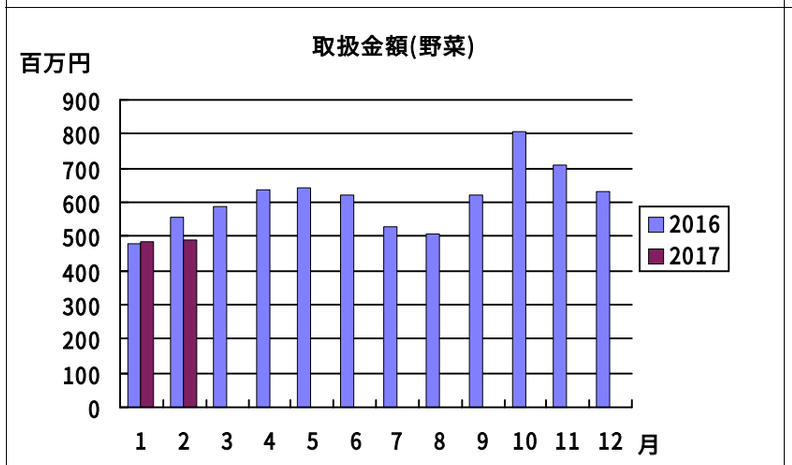
取扱金額(野菜)
百万円
900
800
700
600
500
400
300
200
100
0
1 2 3 4 5 6 7 8 9 10 11 12 月
2016
2017

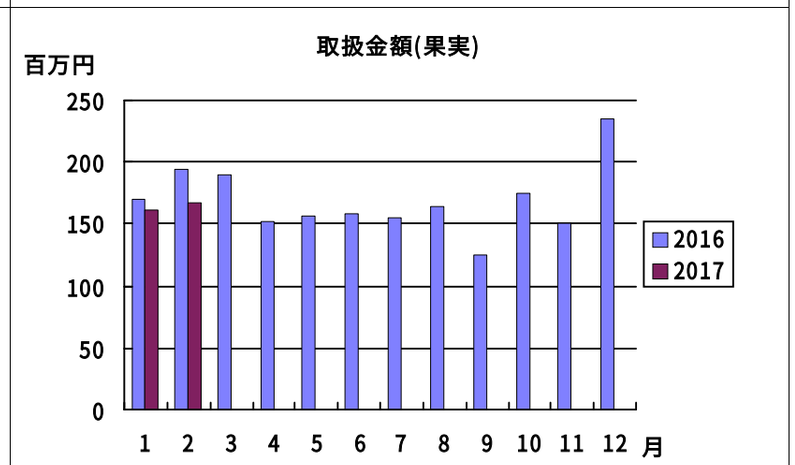
取扱金額(果実)
百万円
250
200
150
100
50
0
1 2 3 4 5 6 7 8 9 10 11 12 月
2016
2017

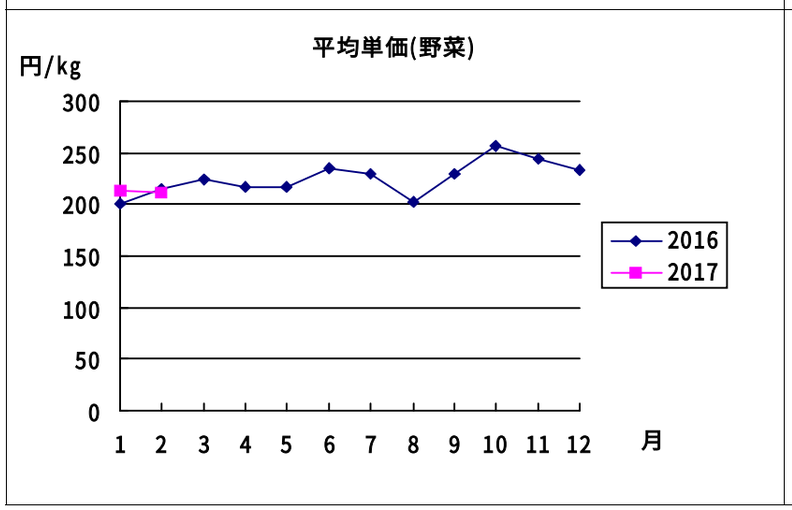
平均単価(野菜)
円/kg
300
250
200
150
100
50
0
1 2 3 4 5 6 7 8 9 10 11 12 月
2016
2017

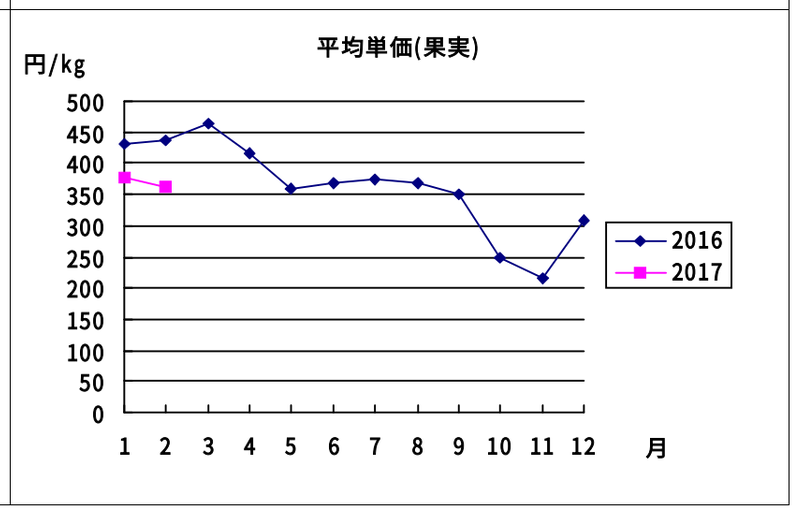
平均単価(果実)
円/kg
500
450
400
350
300
250
200
150
100
50
0
1 2 3 4 5 6 7 8 9 10 11 12 月
2016
2017